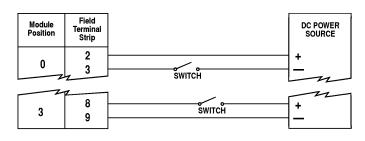
PAGE 1

# INPUT MODULES USING DC FIELD VOLTAGES

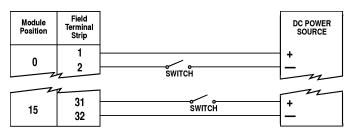
Use the diagrams in this section for the following modules:

G4IDC5 G4IDC5G G4IDC15 G4IAC5 NOTE: The AC input modules listed at left will work with either AC or DC field voltages. If you are G4IDC5B G4IDC5K G4IDC24 G4IAC5A using them with AC voltages, see the following section. If you are using them with DC field G4IDC5D G4IDC5MA G4IAC5M voltages, use these diagrams.

## On 4-Position Mounting Rack (G4PB4)



## On All Other Mounting Racks

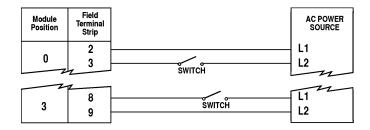


# INPUT MODULES USING AC FIELD VOLTAGES

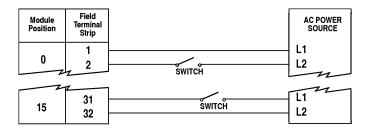
Use the diagrams in this section for the following modules:

G4IAC24 G4IAC5 G4IAC15 G4IDC5 NOTE: The DC input modules listed at left will work with either DC or AC field voltages. If you G4IAC5A G4IAC15A G4IAC24A G4IDC5G are using them with DC voltages, see the previous section. If you are using them with AC field G4IAC5MA G4IDC5MA voltages, use these diagrams.

## On 4-Position Mounting Rack (G4PB4)



### On All Other Mounting Racks



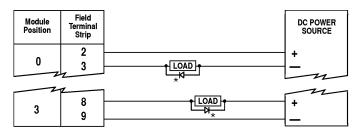


# **OUTPUT MODULES USING DC FIELD VOLTAGES**

Use the diagrams in this section for the following modules:

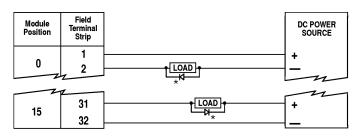
G40DC5 G40DC5MA G40DC24 G40DC5A G40DC15 G40DC24A

# On 4-Position Mounting Racks (G4PB4 and G4PB4R)



\*Note: Commutation diode must be used on inductive loads. Typically, use diode 1N4005

### On All Other Mounting Racks



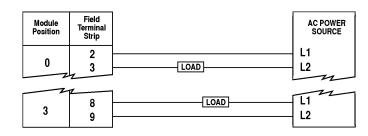
\*Note: Commutation diode must be used on inductive loads. Typically, use diode 1N4005

# **OUTPUT MODULES USING AC FIELD VOLTAGES**

Use the diagrams in this section for the following modules:

G40AC5 G40AC5A5 G40AC5MA G40AC15 G40AC24 G40AC5A G40AC5AMA G40AC15A G40AC24A

On 4-Position Mounting Racks (G4PB4 and G4PB4R)



#### On All Other Mounting Racks

